

**GENERAL NOTES:** 

construction.

Judgments. 4. References:

building codes 5. Firestop System installation must meet requirements of ASTM E1966 (UL 2079) tested assemblies that provide a fire rating equal to that of the surrounding construction.

drawings are acceptable. Engineering Judgments shall follow the International Firestop Council (IFC) Guidelines for Evaluating Firestop Systems Engineering

3. If alternate details matching the field conditions are not available, manufacturer's engineering judgment

 UL Fire Resistance Directory; Current Edition. NFPA 101 Life Safety Code All governing local and regional

1. Refer to section 07 84 00 of the specifications. For Quality Control requirements, refer to the Quality Control portion of the specification. 2. Details shown are typical details. If field conditions do not match requirements of typical details, approved alternate details shall be utilized. Field conditions and dimensions need to be verified for compliance with the details, including but not limited to the following: · Type and thickness of fire-rated construction. The minimum assembly rating of the firestop assembly shall meet or exceed the highest rating of the adjacent

XXXXXXXXXXXXXXXXXXXXXXXXXXXX

# ARCHITECT/CONSULTANT:

TITLE:

STI FIRESTOP SYSTEMS FIRESTOP THROUGH PENETRATIONS

**DIVISION 4:** Masonry

**DIVISION 7:** Thermal & Moisture

Protection

**DIVISION 9:** Finishes


Specified Technologies Inc. 210 **Evans Way Somerville, NJ 08876** 




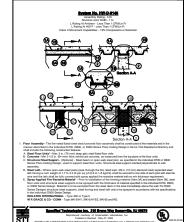
Toll Free: (800)992-1180 Phone: (908)526-8000 FAX (908)231-8415 FAX (908)231-0413

Website:www.stifirestop.com






























# 1. Refer to section 07 84 00 of the specifications. For Quality Control requirements, refer to the Quality Control portion of the specification. 2. Details shown are typical details. If field conditions do not match

**GENERAL NOTES:** 

- requirements of typical details, approved alternate details shall be utilized. Field conditions and dimensions need to be verified for compliance with the details, including but not limited to the following: Type and thickness of fire-rated
  - construction. The minimum assembly rating of the firestop assembly shall meet or exceed the highest rating of the adjacent construction.
- 3. If alternate details matching the field conditions are not available. manufacturer's engineering judgment drawings are acceptable. Engineering Judgments shall follow the International Firestop Council (IFC) Guidelines for Evaluating Firestop Systems Engineering Judgments.
- 4. References:
- UL Fire Resistance Directory: Current Edition.
- NFPA 101 Life Safety Code
- All governing local and regional building codes
- 5. Firestop System installation must meet requirements of ASTM E1966 (UL 2079) tested assemblies that provide a fire rating equal to that of the surrounding construction.

### PROJECT NAME:

xxxxxxxxxxxxxxxxxxxxxxx

# ARCHITECT/CONSULTANT:

xxxxxxxxxxxxxxxxxxxxxxxxx

### TITLE:

STI FIRESTOP SYSTEMS FIRESTOP THROUGH PENETRATIONS

**DIVISION 4:** Masonry


**DIVISION 7:** Thermal & Moisture

Protection **DIVISION 9:** Finishes

Specified Technologies Inc. 210 **Evans Way Somerville, NJ 08876** 




Toll Free: (800)992-1180 Phone: (908)526-8000 FAX (908)231-8415 FAX (908)231-0413
E-Mail:techserv@stifirestop.com Website:www.stifirestop.com























# **GENERAL NOTES:**

- 1. Refer to section 07 84 00 of the specifications. For Quality Control requirements, refer to the Quality Control portion of the specification.
- 2. Details shown are typical details. If field conditions do not match requirements of typical details, approved alternate details shall be utilized. Field conditions and dimensions need to be verified for compliance with the details, including but not limited to the following:
  - Type and thickness of fire-rated construction. The minimum assembly rating of the firestop assembly shall meet or exceed the highest rating of the adjacent construction.
- 3. If alternate details matching the field conditions are not available. manufacturer's engineering judgment drawings are acceptable. Engineering Judgments shall follow the International Firestop Council (IFC) Guidelines for Evaluating Firestop Systems Engineering Judgments.
- 4. References:
- UL Fire Resistance Directory; Current Edition.
- NFPA 101 Life Safety Code
- All governing local and regional building codes
- 5. Firestop System installation must meet requirements of ASTM E1966 (UL 2079) tested assemblies that provide a fire rating equal to that of the surrounding construction.

### PROJECT NAME:

# ARCHITECT/CONSULTANT:

#### TITLE:

STI FIRESTOP SYSTEMS FIRESTOP THROUGH PENETRATIONS

**DIVISION 4:** Masonry

**DIVISION 7:** Thermal & Moisture

Protection

**DIVISION 9:** Finishes


# Specified Technologies Inc. 210 **Evans Way Somerville, NJ 08876**

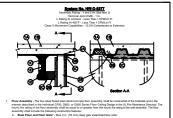


Toll Free: (800)992-1180 Phone: (908)526-8000 FAX (908)231-8415 STI E-Mail:techserv@stifirestop.com Website:www.stifirestop.com


















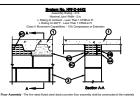























# PROJECT NAME:

**GENERAL NOTES:** 

construction.

Judgments. 4. References:

building codes 5. Firestop System installation must meet requirements of ASTM E1966 (UL 2079) tested assemblies that provide a fire rating equal to that of the surrounding construction.

3. If alternate details matching the field conditions are not available, manufacturer's engineering judgment drawings are acceptable. Engineering Judgments shall follow the International Firestop Council (IFC) Guidelines for Evaluating Firestop Systems Engineering

 UL Fire Resistance Directory: Current Edition. • NFPA 101 Life Safety Code All governing local and regional

1. Refer to section 07 84 00 of the specifications. For Quality Control requirements, refer to the Quality Control portion of the specification. 2. Details shown are typical details. If field conditions do not match requirements of typical details, approved alternate details shall be utilized. Field conditions and dimensions need to be verified for compliance with the details, including but not limited to the following: · Type and thickness of fire-rated construction. The minimum assembly rating of the firestop assembly shall meet or exceed the highest rating of the adjacent

### ARCHITECT/CONSULTANT:

# TITLE:

STI FIRESTOP SYSTEMS FIRESTOP THROUGH PENETRATIONS

**DIVISION 4:** Masonry

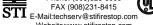
**DIVISION 7:** Thermal & Moisture

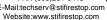
Protection **DIVISION 9:** Finishes

Specified Technologies Inc. 210 **Evans Way Somerville, NJ 08876** 




Toll Free: (800)992-1180 Phone: (908)526-8000















### **GENERAL NOTES:**

- 1. Refer to section 07 84 00 of the specifications. For Quality Control requirements, refer to the Quality Control portion of the specification.
- 2. Details shown are typical details. If field conditions do not match requirements of typical details, approved alternate details shall be utilized. Field conditions and dimensions need to be verified for compliance with the details, including but not limited to the following:
  - Type and thickness of fire-rated construction. The minimum assembly rating of the firestop assembly shall meet or exceed the highest rating of the adjacent construction.
- 3. If alternate details matching the field conditions are not available. manufacturer's engineering judgment drawings are acceptable. Engineering Judgments shall follow the International Firestop Council (IFC) Guidelines for Evaluating Firestop Systems Engineering Judgments.
- 4. References:
  - UL Fire Resistance Directory; Current Edition.
- NFPA 101 Life Safety Code
- All governing local and regional building codes
- 5. Firestop System installation must meet requirements of ASTM E1966 (UL 2079) tested assemblies that provide a fire rating equal to that of the surrounding construction.

# PROJECT NAME:

XXXXXXXXXXXXXXXXXXXXXXXXXXXX

# ARCHITECT/CONSULTANT:

# TITLE:

STI FIRESTOP SYSTEMS FIRESTOP THROUGH PENETRATIONS

**DIVISION 4:** Masonry

**DIVISION 7:** Thermal & Moisture

Protection

**DIVISION 9:** Finishes

Specified Technologies Inc. 210 **Evans Way Somerville, NJ 08876** Toll Free: (800)992-1180



Phone: (908)526-8000 FAX (908)231-8415 FAX (908)231-0413

Website:www.stifirestop.com